Research Article
 CODEN: AJPCFF
 ISSN: 2321 - 0915

 Asian Journal of Phytomedicine
 Image: Content of the second secon

and Clinical Research

Journal home page: www.ajpcrjournal.com https://doi.org/10.36673/AJPCR.2020.v08.i01.A01



DRUG RESEARCH ON SIDDHA MEDICINE; UTHTHARA RASA CHENDOORAM (URC)

S. R. Pholtan Rajeev*1

^{1*}Department of Siddha Toxicology, Government Siddha Medical College, Tirunelveli, Tamil Nadu, India.

ABSTRACT

Background: *Chendooram* also one of the higher order medicines among 32 internal medicines and it's affective for 75 years life span. It is commonly defined as red oxides / sulphides of particular ingredients and it had long process in vulcanization. In this research, Uththara Rasa Chendooram (URC) was selected for drug research by these ingredients and indication of Rasa Chendooram. **Objectives:** To study the pharmacological actions of each ingredient actually work with indication of prepared drug. To create the awareness of ancient siddha drugs to world by scientific evidence base. To develop the concept on cost effective and pharmaco-economic product-poly herbal siddha medicines in the world. **Result:** Observed ingredient's pharmacological actions and selected drug's pharmacological Action as indications. **Conclusion:** This drug research revealed the ingredient's particular actions performed respectively by pharmacokinetics and pharmacodynamic process into the body. It will cure and manage the specific indications in corresponding dosage with correct or suitable co-drug and vehicle.

KEYWORDS

Chendooram, Uththara Rasa Chendooram (URC), Pharmacological Action and Indications.

Author for Correspondence:

Pholtan Rajeev S R, Department of Siddha Toxicology, Government Siddha Medical College, Tirunelveli, Tamil Nadu, India.

Email: drsrprajeev@gmail.com

Available online: www.uptodateresearchpublication.com

INTRODUCTION

In the world, medical practices originated from the nature ideas and natural resources therefore ancient civilization around the Rivers developed their community and Races in their own land of earth. In this manner Tamilian developed their own medical system in very old with their tradition with natural resources it had driven by saint Siddhars and now spread out to worldwide and established firmly and doing their work silently. This ancient medical system as siddha medicine denoted 4448 diseases

January – June

and its managements perfectly among these ancient manuscripts mentioned 32 internal medicines and 32 external medicines with life spans also.

Chendooram also one of the higher order medicines among 32 internal medicines and it's affective for 75 years life span. It is commonly defined as red oxides / sulphides of particular ingredients and it had long process in vulcanization. In this research, Uththara Rasa Chendooram (URC) was selected for drug research by these ingredients and indication of Rasa chendooram.

However, Siddha system of medicine deals with administered main medicine with Co-drug (thunaimarunthu) and Adjuvant / vehicle (anupaanam) to medical prescriptions. So, this practice recorded only one medicine administrated with several Co-drugs and Vehicles to cure many different diseases. In this drug research also mentioned one herbo-mineral drug combined with other herbal drugs or mineral drugs with selective vehicles to prescribed variety of Systemic diseases in acute and chronic conditions also. These were very important matter in present trend of pharmacoeconomical establishment of the siddha medical system by the ancient Siddhars in two thousand years ago respectively.

Purposes of this research were; to study the pharmacological actions of each ingredient actually work with indication of prepared drug. To create the awareness of ancient siddha drugs to world by scientific evidence base. To develop the concept on cost effective and pharmaco-economic productpoly herbal siddha medicines in the world.

MATERIAL AND METHODS

Research Type Drug Research- review Research Design Comparative analysis of results Research Analysis By using of MS Excel 2010 Research period 03 months Source of the text reference from authenticated Siddha Tamil Book.

Available online: www.uptodateresearchpublication.com

Reference

Hakeem Abdul Sahib. B.M, "*Anuboga Vaidya Navaneetham*" – Part-5 (Tamil Edition), Thaamarai Publication, 3rd Edition, 2014, Page No: 101-103. Preparation of research drug: Uththara rasa chendooram-

Ingredients

- Purified Rasam- 06 palam (210g)
- Purified Gandhgam- 4 ¹/₂ palam (157.5 g)
- Purified Nabi 03 palam (105g)
- Purified Lingam 01 ½ palam (52.5g)
- Purified Manosilai- 01 palam (35g)
- Purified Venkaram- 01 palam (35g)
- Seruppadai juice (whole plant)
- Katralai juice required quantity
- Maathulam leaves juice

Dosage

¹/₂ - 01 kundri (65 – 130mg) weight

Twice a Day, for 40 days of period

Vehicle /Adjuvant

Tirikaduku Powder with Honey.

DISCUSSION

According to the results: Mercury: Cures the diseases of Eyes, Syphilis, Eight types of Ulcers (gunmum), Throbbing Pain (soolai), Chronic Ulcers (perum pun), leprosy and Hansens' disease. Cinnabar: A Tonic, Diarrhoea, Pyrexia, delirium, Urticaria, Diuretics, Tuberculosis, Scabies, Insect, unknown bites, Syphilis, Leprosy, Eczyma, Skin Diseases, Throbbing pain (soolai), vatha diseases. Sulphur: Eighteen types of Skin diseases, Liver enlargement, Abdominal distension, Eye diseases, Chronic venereal Diseases, Chronic Diarrhoea, Gastric Ulcer, Poisonous bites, Fever due to vatha, Chronic Dysentry. Realgar: Fever with Chills, Snuff delirium, Poisonous bites, Epileptic condition, Skin diseases, Asthma. Borax: toad Skin, Carbuncle, Gastric Ulcer, Itching, Haemorrhoids, veneral ulcer with pus, Hemiplegia, Dental diseases, Urinary track infections, Poison due to snake etc., Delirium, infective diseases, abdominal diseases, Cough, Indigestion, Rhinitis, Delayed Labour, Menorrhagia, Amenorrhoea, Dysmenorrhoea, Sinusitis, Stomatitis, Ulcer on the lips, Anaemia

January – June

due to menorrhagia, Epilepsy, Diarrhoea in labour, Slow Uterine contraction. Aconite: Fever, Headache, Snake bite, Leprosy, Scorpion bite, Wounds, Insect bite, Coma, Chronic Asthma, Cough, Spider nervi.

And its indications were list as; Eighteen types of skin conditions (*kuttam*), Leprosy (*kurainoi*), Unknomn bite, Urticaria (*kaanakadi*), poisonous bites, rat bite, joint's diseases, bite poisonous on foot, Centipede bite (*seyyan bite*), leech bite (*addaikadi*), red leech bite (*sevvaddaikadi*), bites, intestinal worm investation (*keeraisooru*).Eighty types of vatha diseases, thirteen types of *sanninoi*, seven types of *thodam*, *vayu* diseases, *vikarangal* (mutations).

Twenty types of Diabetes, muthrakiricharam, indrakandinoi, twelve types of Soma noigal (brain diseases), six types of nadukkunoigal, eight types of naakularalnoigal, naavinkazhalai, naavinsilanthi, unnaakkusiruththal. naavinpatti. thondaikattu. thondaiputtru, mandaisoolai (severe Headache), sevikkalan, sevvipporumal, lingaputtru, alkulputtru. elumburukki. Ullurukki. natpattasuram, nachchusuram, utsuram, munrammaaralsuram, kai kaalerichchal, udamperichchal, mugaerichchal, kanerichchal. Sixty four types of fevers, Six types of piles, Diseases of abdominal area, All kind of piththa diseases.

RESULTS

Table No.1: General Characters of each ingredient of research drug – URC

S.No	Ingredients	General Characters	Ref. No.
1	Mercury	Cures the diseases of eyes, Syphilis, Eight types of Ulcers (<i>gunmum</i>), Throbbin Pain (<i>soolai</i>), Chronic Ulcers (<i>perum pun</i>), leprosy & Hansens' disease	
2	Cinnabar	A Tonic, Diarrhoea, Pyrexia, delirium, Urticaria, Diuretics, Tuberculosis, Scabies, Insect, unknown bites, Syphilis, Leprosy, Eczyma, Skin Diseases, Throbbing pain (<i>soolai</i>), vatha diseases	
3	Sulphur	Eighteen types of Skin diseases, Liver enlargement, Abdominal distension, Eye diseases, Chronic venereal Diseases, Chronic Diarrhoea, Gastric Ulcer, Poisonous bites, Fever due to vatha, Chronic Dysentery.	
4	Realgar	Fever with Chills, Snuff delirium, Poisonous bites, Epileptic condition, Skin diseases, Asthma.	
5	Borax	toad Skin, Carbuncle, Gastric Ulcer, Itching, Haemorrhoids, venereal ulcer with pus, Hemiplegia, Dental diseases, Urinary tract infections, Poison due to snake etc., Delirium, infective diseases, abdominal diseases, Cough, Indigestion, Rhinitis, Delayed Labour, Amenorrhoea, Dysmenorrhoea, Menorrhagia, Sinusitis, Stomatitis, Ulcer on the lips, Anaemia due to menorrhagia, Epilepsy, Diarrhoea in labour, Slow Uterine contraction	358
6	Aconite	Fever, Headache, Snake bite, Leprosy, Scorpion bite, Wounds, Insect bite, Coma, Chronic Asthma, Cough, Spider nervi.	

Table No.2: Co-Drug and venicle of UKC for different disease conditions					
Co-Drug with dose	Vehicle of Drug with dose	Dose	Dosage	Indications	Ref.
Thrikatuku Chooranam/ each 04 kunrimani	Bee's Honey / 01 varagan	1/2 - 01 kunri	twice a day for 40 days	Eighteen types of kuttam, Leprosy (kurainoi), Unknomn bite, Urticaria (kaanakadi), poisonous bites, rat bite, joint's diseases, bite poisonous on foot, Centipede bite (seyyan bite), leech bite (addaikadi), red leech bite (sevvaddaikadi), bites, intestinal worm investation (keeraisooru).	101
Juice of Ven nochchi (vitex negundoo) / 1 1/2 varagan	Bee's Honey / 1 1/2 varagan	1/2 - 01 kunri	twice a day for 40 days	Eighty types of vatha diseases, thirteen types of sanni noi, seven types of thodam, vayu diseases, vikarangal (mutations).	101
Avaram seed oil (Cassia auriculata) / 01 varagan (3.5g) vangaparpam / 01 kunri		1/2 - 01 kunri	twice a day for 40 days	Twenty types of Diabetes, muthrakiricharam, indrakandinoi, twelve types of Soma noigal (brain diseases), six types of nadukkunoigal, eight types of naakularalnoigal, naavinkazhalai, naavinsilanthi, naavinpatti, unnaakkusiruththal, thondaikattu, thondaiputtru, mandaisoolai(severe Headache), sevikkalan, sevvipporumal, lingaputtru, alkulputtru.	102
Avaram pooseru or Avaram kozhunthusaru (flower juice or tender leaves juice) / 1 1/2 varagan (5.5g)	Bee's Honey or Ghee / 01 varagan (3.5g)	1/2 - 01 kunri	twice a day for 40 days	Ullurukki, elumburukki, natpattasuram, nachchusuram, utsuram, munrammaaralsuram, kai kaalerichchal, udamperichchal, mugaerichchal, kanerichchal.	102

Table No.2: Co-Drug and Vehicle of URC for different disease conditions

Pholtan Rajeev S R. / Asian Journal of Phytomedicine and Clinical Research. 8(1), 2020, 1-11.

thumbai leaves juice or poochcharu (Juice of <i>Leucusaspera</i> leaves or flower) / 1 1/2 varagan (5.5g)	Bee's Honey / 1 1/2 varagan (5.5g)	1/2 - 01 kunri	twice a day for 40 days	Sixtyfour types of fevers	102
Karunaikizhanguchoornam (soak into butter milk) 1 varagan (3.5g)	Gingili oil / 1 1/2 varagan (5.5g)	1/2 - 01 kunri	twice a day for 40 days	Six types of piles	102
Attuthummattikaaisaru (Citrulus) 1 varagan (3.5g)	Bee's Honey / 01 varagan (3.5g)	1/2 - 01 kunri	twice a day for 40 days	Diseases of abdominal area	103
Nelligaisaru (fruit juice of <i>Phyllunthusembilica</i>) / 1 1/2 varagan (5.5g)	Bee's Honey / 01 1/2 varagan (5.5g)	1/2 - 01 kunri	twice a day for 40 days	All kind of piththa diseases	103

Table No.3: Description of siddha terminology of indication

S.No	Indication in siddha medical system	Description
		It is supposed to be caused by the deranged three humours
1	Sanni noi	passing to the brain and over powering all the functions of both
		the mind and the body. / Apoplexy, Delirium and tetanus
2	Thodam	Affect infants for 3 rd month to one year caused by faulty diet and
Δ	Inodam	by evil eyes.
3	Vayu diseases	Rheumatic diseases
4	Vikarangal	Mutations
5	Muthrakiricharam	Pain in passing urine due to inflammation of the urinary passage
6	Indrakandi noi	A kind of urinary disease.
7	Some main al	Diabetes mellitus or a disease of women marked by a white
/	Soma noigal	discharge through vagina.
8	Nadukku noigal	A continuous tremor experienced in paralysis agitars.
9	Naakularalnoigal	Having tongue unable to more freely-tongue tacked or tongue
9		tied.
10	Naavinkazhalai	Tumour of tongue
11	Naavinsilanthi	Boil or ulcer in tongue
		Sore, wound, scab the crust of superficial sore, the crust of a dry
12	Naavinpattai	gangrene due to the death of a circumscribed portion of tissue of
	_	tongue.
13	Unnakku siruthal	Shortening of uvula
14	Thondai kattu	Severe sore throat attended with threatened suffocation due to
14	1 попаат кани	constriction – cynanche
15	Thondai puttru	Growth of flesh inside the throat – suppurative tonsillitis
16	Mandaisoolai	A disease of the head in which pricking and tingling pain is felt
10		inside the head
17	Sevikkaalan	Spongy excrescence as proud flesh formed in wounds in ear. –
1/		fungus like growth.
18	Sevipporumal	Wind noise in the ear – tinnitus

Available online: www.uptodateresearchpublication.com January – June

Pholtan Rajeev S R. / Asian Journal of Phytomedicine and Clinical Research. 8(1), 2020, 1-11.

19	Linga puttru	Carcinoma of the penis
20	Alkul puttru	Carcinoma of the labia majora or vulva.
21	Ullurukki	Affection of the mesenteric glands in children resulting in digestive de-arrangement and gradual wasting of the body. – tabesmesenterica
22	Elumburukki	Wasting disease, where in the bones of the body are distinctly visible through emaciation.
23	Naatpattasuram	Chronic fever
24	Nachchusuram	Septic fever
25	Utsuram	Internal fever
26	Munrammaaralsuram	Tertian alternative fever
27	Kai kaalerichcal	Burning sensation of both limbs
28	Udamperichchal	Burning sensation of all over body
29	Mugaerichchal	Burning sensation of face
30	Kan erichchal	Burning sensation of eye

Table No.4: Images of Co-Drug and vehicle of Drug

C NL	Table No.4: Images of Co-Di	
S.No	Co-Drug plants	Image of plant
1	Thrikatuku Chooranam	-
2	juice of Ven nochchi (Vitex negundoo)	
3	Avaram seed oil (<i>Cassia auriculate</i>)	

Available online: www.uptodateresearchpublication.com Ja

4	Avaram pooseru or Avaram kozhunthusaru (flower juice or tender leaves juice)	
5	Thumbai leaves juice or poochcharu (Juice of <i>Leucus aspera</i> leaves or flower)	
6	Karunaikizhanguchoornam (soak into butter milk)	
7	Attuthummattikaaisaru (Citrulus)	
8	Nelligaisaru (fruit juice of <i>Phyllunthusembilica</i>)	

Pholtan Rajeev S R. / Asian Journal of Phytomedicine and Clinical Research. 8(1), 2020, 1-11.

9	Bee's Honey	
10	Gingili Oil	

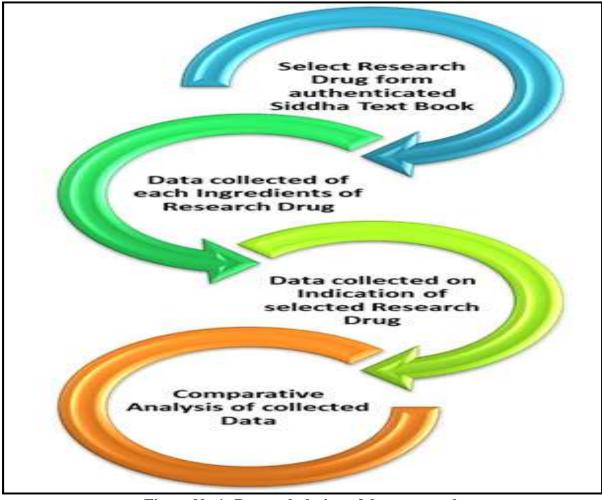
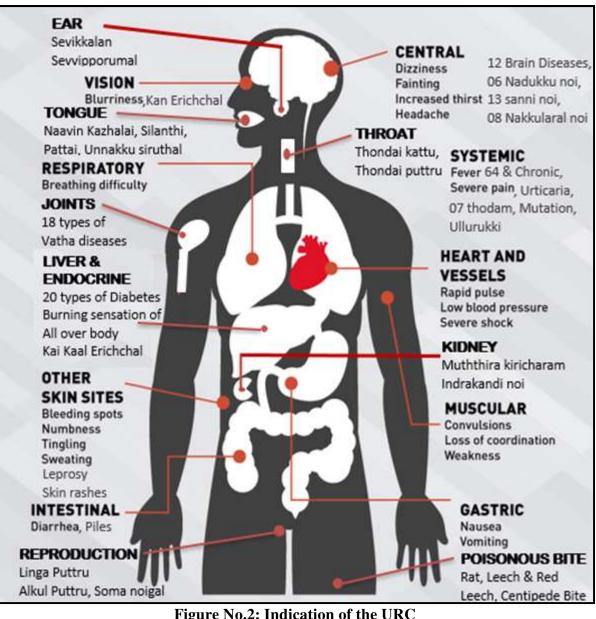
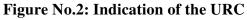


Figure No.1: Research design of drug research

Available online: www.uptodateresearchpublication.com January – June







Available online: www.uptodateresearchpublication.com January – June

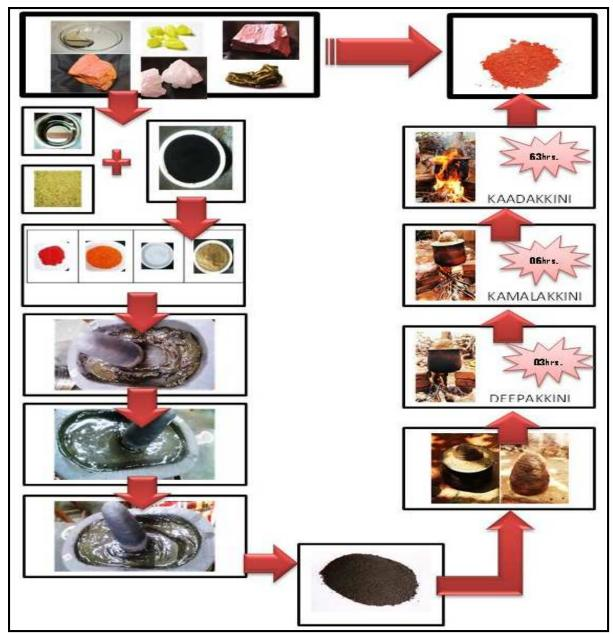


Figure No.3: Drug preparation procedures- URC

CONCLUSION

Finally concluded in this research as; this drug research of Uththara Rasa Chendooram is revealed the ingredient's particular actions performed respectively by pharmacokinetics and pharmacodynamic process into the body. It will cure and manage the specific indications in corresponding dosage with correct or suitable codrug and vehicle.

Available online: www.uptodateresearchpublication.com

ACKNOWLEDGEMENT

My sincere thanks to Head of the Department Prof. Dr. M. Thiruthani and All Lecturers of Post Graduate Department of Siddha Toxicology, Government Siddha Medical College, Tirunelveli. And special thanks to my Colleague Dr. G. Sakthi, PG Scholar for his support to completion of my research drug successfully.

January – June

CONFLICT OF INTEREST

Researcher declare that, have no conflict of interest on this research.

BIBLIOGRAPHY

- Anaivarai Ananthanan, Sarakku Suddhi Sei Muraigal. Department of Indian Medicine and Homoeopathy, Chennai, 1st Edition, 2008, 9-11.
- Anonymous, Development of standard siddha terminologies, National Institute of Siddha, Ministry of Health and Family Welfare, Government of India, Chennai -600 047, 1st Edition, 2014, 105.
- Anonymous, Protocol for testing of Ayurvedic, Siddha and Unani Medicines, Pharmacopoeial Laboratory for Indian Medicines (PLIM), Government of India, Department of AYUSH, 1st Edition, 2003.
- Anonymous, WHO Country Cooperation Strategy 2006-2011 - Supplement on Traditional Medicine. New Delhi: 2007. 1-13 7. Quality Control Methods for Medicinal Plants Materials. Geneva: 1998. World Health Organization, 1-115.
- 5. Durairasan K, Noi Illa Neri. Department of Indian Medicine and Homoeopathy, Chennai, 2008, 184-186, 157-158.
- Hakkeem B, Mugamathu Abdulla Sayabu. Anubogavaithyanavaneetham, part-9, Author Thamarainoolagam publication, 1st Edition, 1995, 3rd reprint -2017, 71.
- 7. Kannusamypillai, Pathartha Guna Vilakam. Department of Indian Medicine and Homoeopathy, Chennai, 2007, 465-472.
- Kuppusamy Mudaliyar K N, H P I M, Uthammarayan K S, H P I M. Siddha vaithiyathirattu, Indian Medicine and Hemoepathy, 3rd Edition, 2006, 2, 25-26, 29, 39, 43- 46, 168, 189, 201.

- Murugesa Muthaliyar K S. Siddha Materia Medica - Plant Section, Department of Indian Medicine and Homoepathy, Chennai-106, 3rd Edition, 2008.
- 10. Ramachandran Kosssayi S P. Anupoga Vaithiya Parama Ragasiyam, Thamarai Noolagam, 1999, 7.
- 11. Sambasivampillai T V. Siddha Medical Dictionary (Tamil-English), Volume 1-III, Parts, Department of Indian Medicine and Homoeopathy, Chennai - 106, fourth print-2016.
- 12. Sampasivampillai T V. Siddha medical dictionary, Volume 1V-V Parts, Department of Indian Medicine and Homeopathy, Chennai.
- 13. Santosh Kulkarini S. Bhasma and Nanomedicine, *Int Res J Pharm*, 4(4), 2013, 10-16.
- 14. Shanmugavelu. Noinadal Noi Muthal Naadal - Part: 1, Department of Indian Medicine and Homoeopathy, Chennai, 2007.
- 15. Thiagarajan R. Siddha Materia Medica (Mineral and Animal sections), Department of Indian Medicine and Homoeopathy, Chennai, 4th Edition, 2008.
- 16. Thiyagarajan. Compendium of Siddha Medicine, Department of Indian Medicine and Homoeopathy, Chennai, 2007.
- 17. Uthammarayan. K. S, H.P.I.M, Thotrakiramaaaraichiyam siddha maruthuvavaralarum, Indian medicine and Hemoepathy, 3rd Edition, 2006, 337.
- 18. Venugopal P M, Udal Thathuvam. Department of Indian Medicine and Homoeopathy, Chennai, 2007, 262-265.

Please cite this article in press as: Pholtan Rajeev S R. Drug research on siddha medicine; *Uththara rasa chendooram* (URC), *Asian Journal of Phytomedicine and Clinical Research*, 8(1), 2020, 1-11.